

## Project Report on Development stages of Chick embryo



Department of Zoology Gargaon College Simaluguri, Sivasagar



# **Name of the program:** To study the developmental stages of the chick embryo.

Under the course: CCXIII Paper code: Developmental Biology Participants: All 6th-semester students Number of students: 34 Teacher in charge: Pimily Langthasa Nature of Activity: Experimental and Experiential learning

### **Objective of the project**

The objective of this project is to gain hands-on experimental and experiential knowledge based on theoretical learning. The main objectives of this project are as follows:

- To study the different developmental stages of chick embryos.
- To study the extra-embryonic membranes of the chick embryo.



- Students will be trained to impart holistic education.
- Students can undertake quality research in the area of developmental biology.
- Entrepreneurship in poultry farming.



## **Brief report of the project**

Embryology is the study of the formation and development of an embryo and fetus. Rhode Island Red chicken eggs were purchased from Govt. Duck & Poultry Farm, Joysagar Sivsagar. Ultimate hygiene was maintained to avoid any type of infection. The incubated eggs were candled and Eggs were candled every next day to determine the survival of the embryos, and the infertile eggs, as well as dead embryos, were discarded. The eggs were incubated in an automatically rotating incubator (3-h intervals) at a temperature of 37.5 °C and relative humidity of the experiment terminated 62-68%. Until the required identification code like the date and time was written on the shell before inserting the egg into the incubator. The incubation was terminated on the desired day such as 24,48,72 etc. and so on till day 21. At the termination of all experiments, embryos were removed from the shell, and viability and external malformations were recorded. Different observations such as blastodisc, number of somites, limb, and beak formation at specific stages were recorded compared with the developmental stage as defined by Hamburger and Hamilton were estimated.



## List of the students:

Name of the Student	Roll Number	Project Report on	Supervisor
Ankur Gogoi	18520009	Developmental stages of chick embryos	Ms. Pimily Langthasa
Mousam Mohan	18520068	Developmental stages of chick embryos	Ms. Pimily Langthasa
Nituraj Phukan	18520079	Developmental stages of chick embryos	Ms. Pimily Langthasa
Ratul Borah	18520096	Developmental stages of chick embryos	Ms. Pimily Langthasa
Aparajita Baruah	18520137	Developmental stages of chick embryos	Ms. Pimily Langthasa
Aradhana Borah	18520138	Developmental stages of chick embryos	Ms. Pimily Langthasa
Dipshikha Borah	18520145	Developmental stages of chick embryos	Ms. Pimily Langthasa
Jyotika Buragohain	18520153	Developmental stages of chick embryos	Ms. Pimily Langthasa
Jyotismoti Phukan	18520154	Developmental stages of chick embryos	Ms. Pimily Langthasa
Liza Mohan	18520159	Developmental stages of chick embryos	Ms. Pimily Langthasa
Luna Deori	18520161	Developmental stages of chick embryos	Ms. Pimily Langthasa
Meetali Buragohain	18520164	Developmental stages of chick embryos	Ms. Pimily Langthasa
Murchana Arandhara	18520166	Developmental stages of chick embryos	Ms. Pimily Langthasa
Riya Devi	18520167	Developmental stages of chick embryos	Ms. Pimily Langthasa
Namita Gogoi	18520169	Developmental stages of chick embryos	Ms. Pimily Langthasa
Payal Ghosh	18520175	Developmental stages of chick embryos	Ms. Pimily Langthasa
Pragyashree Gogoi	18520176	Developmental stages of chick embryos	Ms. Pimily Langthasa
Priyakhi Gogoi	18520177	Developmental stages of chick embryos	Ms. Pimily Langthasa
Rongpi Konwar	18520182	Developmental stages of chick embryos	Ms. Pimily Langthasa
Sumaya Hussain	18520190	Developmental stages of chick embryos	Ms. Pimily Langthasa
Tabassum Ahmed	18520194	Developmental stages of chick embryos	Ms. Pimily Langthasa
Usha Rani Doley	18520198	Developmental stages of chick embryos	Ms. Pimily Langthasa




## Photograghs



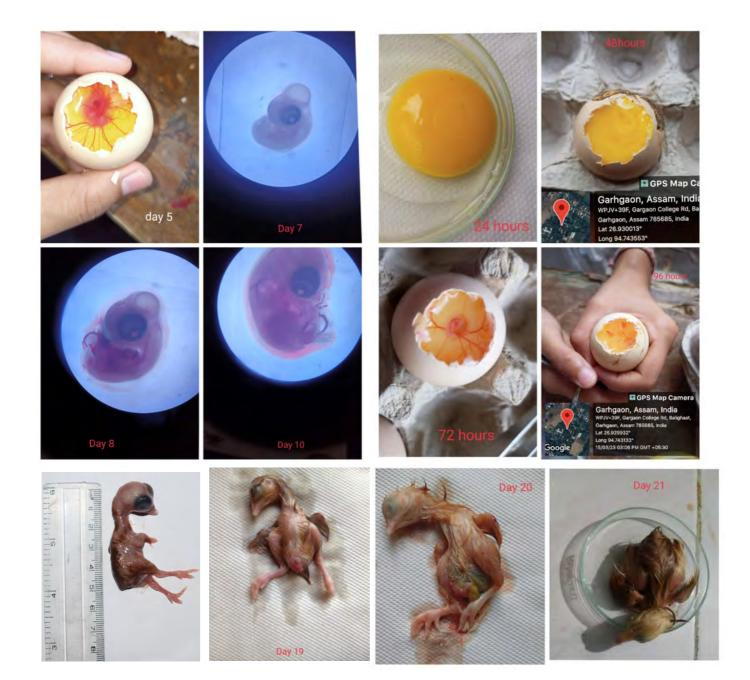








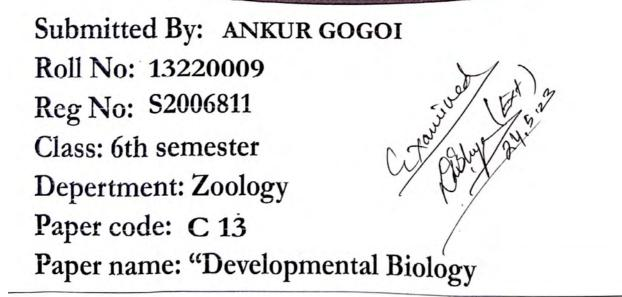
## Photograghs



# PROJECT REPORT ON 'Developmental stages of chick embryo'







This is to certify that Ankwe Gogoi bearing a Roll no : 13220003 and Reg. No : \$2006811 had sincerely completed his project report on "Developmental Stages Of Chick Embryo". It is further certified that the candidate has complied all the formalities as per the requirements of Dibrugarh University. The project report has been completed under the guidance of teachers which is undertaken as a part of their partial fulfilment of practical syllabus by Dibrugarh University- (Paper: CCXII- Developmental Biology)

Teachers-in-charge

Ms Pimily Langthasa

Dr. Rina Handique (HOD) Department of Zoology


Department of Zoolog GABGAON COLLEGE Simelugud,



## **PROJECT REPORT**

### On

## **Chick Embryo Development**



Submitted By:

Name : Mousum Mohan

Roll No:13220062

Reg No:S2006899

Paper code: DSE-7 Paper name: Developmental Biology Citon inel

Semester: 6<sup>th</sup> Semester

Submitted to:

Department of Zoology

This is to certify that Mousum Mohan, bearing a Roll no: 13220062 and Reg. No: S2006899 had sincerely completed his project report on "Chick Embryo Development". It is further certified that the candidatehas complied all the formalities as per the requirements of Dibrugarh University. The project report has been completed under the guidance of teachers which is undertaken as a part of their partial fulfilment of practical syllabus by Dibrugarh University-(Paper: CCXII- Developmental Biology)

Teachers-in-charge

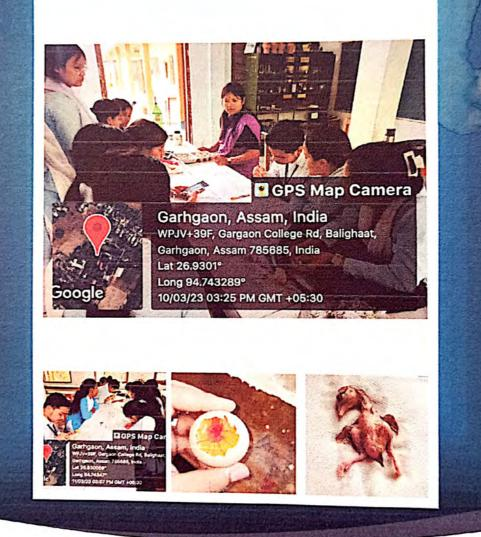
Ms Pimily Langthasa

Dr. Rina Handique (HOD) Department of Zoology

GARGAON COLLEGE Simaluguri,



# PROJECT REPORT ON "Developmental Stages Of Chick Embryo"



Submitted By: Nituraj Phukon Roll No: 13220072 Reg No: S2006917 Class: 6th semester Depertment: Zoology Paper code: C-13 Paper name: Developmental Biology



This is to certify that Nituroj Phukow bearing a Roll no : 1322 0072 and Reg. No : \$2006917 had sincerely completed his project report on "Developmental Stages Of Chick Embryo". It is further certified that the candidate has complied all the formalities as per the requirements of Dibrugarh University. The project report has been completed under the guidance of teachers which is undertaken as a part of their partial fulfilment of practical syllabus by Dibrugarh University- (Paper: CCXII- Developmental Biology)

Teachers-in-charge

Ms Pimily Langthasa

Dr. Rina Handique (HOD) Department of Zoology

Department of Zoology GABGAON COLLEGE Simaluguri.



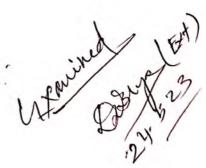






Submitted By: Ratul BonRoll No: 1322008Reg. No: S2006944Class: 6th SemesDepartment: Zoology.Paper Code: C 13.Paper Name: "Develop

: Ratul Borah : 13220083 : S2006944 : 6<sup>th</sup> Semester : Zoology. : C 13. : "Developmental Biology"





This is to certify that Radial Borcah bearing a Roll no :13220083 and Reg. No : S2006944 had sincerely completed his project report on "Developmental Stages Of Chick Embryo". It is further certified that the candidate has complied all the formalities as per the requirements of Dibrugarh University. The project report has been completed under the guidance of teachers which is undertaken as a part of their partial fulfilment of practical syllabus by Dibrugarh University- (Paper: CCXII- Developmental Biology)

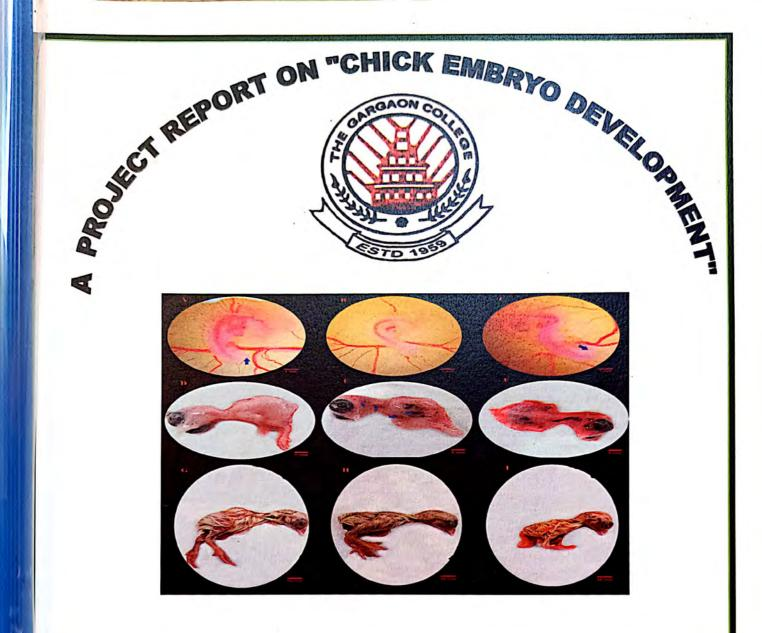
Teachers-in-charge

Ms Pimily Langthasa

Dr. Rina Handique (HOD) Department of Zoology

SARGAON COLLEGE

Scanned with OKEN Scanner



### Submitted by:

litouring NAME: Aparajita Baruah SEMESTER : 6th EXAM ROLL NO: 13220119 REG. NO: S2006814 CLASS ROLL NO.: GCB2020120 **PAPER : Developmental Biology PAPER CODE : C13** Department of Zoology Gargaon College

24.523

This is to certify that a project report has been prepared by Aparajita Baruah, a student of 6th Semester, Department of Zoology, Gargaon college bearing Class Roll No.: GCB2020120, Exam Roll. No. : 13220119, Reg. No.: S2006814 has completed a project report on "Chick Embro Development" under the guidance of teachers which is undertaken as a part of practical syllabus by Dibrugarh University, Assam.

Teacher in charge Ms.Pimily Langthasa

Assistant Professor

Zoology Dept.


23/05/2023

Signature of HOD Dr.Rina Handique Associate Professor Zoology Dept. Department of Zoolog

GABGAON COLLEGE Simalugud.



# **PROJECT REPORT ON** "Developmental Stages Of Chick Embryo"



Submitted By: ARADHANA BORAH Roll No: 13220120 Reg No: S2006815 Class: 6th semester Depertment: Zoology Paper code: C-13 Paper name: Developmental Biology



This is to certify that Attachana Botch bearing a Roll no : 13220120 and Reg. No : S2006815 had sincerely completed his project report on "Developmental Stages Of Chick Embryo". It is further certified that the candidate has complied all the formalities as per the requirements of Dibrugarh University. The project report has been completed under the guidance of teachers which is undertaken as a part of their partial fulfilment of practical syllabus by Dibrugarh University- (Paper: CCXII- Developmental Biology)

Teachers-in-charge


**Ms Pimily Langthasa** 

Dr. Rina Handique (HOD) Department of Zoology

GARGAON COLLEGE



## **PROJECT REPORT ON** 'Developmental stages of chick embryo'



weed ( we' Submitted By: DIPSIKHA BORAH Roll No: 13220127 Reg No: S2006849 **Class: 6th semester Depertment:** Zoology Paper code: C 13 Paper name: "Developmental Biology



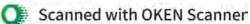
This is to certify that Dipsikha Botth bearing a Roll no : 13220127 and Reg. No : S2006349 had sincerely completed his project report on "Developmental Stages Of Chick Embryo". It is further certified that the candidate has complied all the formalities as per the requirements of Dibrugarh University. The project report has been completed under the guidance of teachers which is undertaken as a part of their partial fulfilment of practical syllabus by Dibrugarh University- (Paper: CCXII- Developmental Biology)

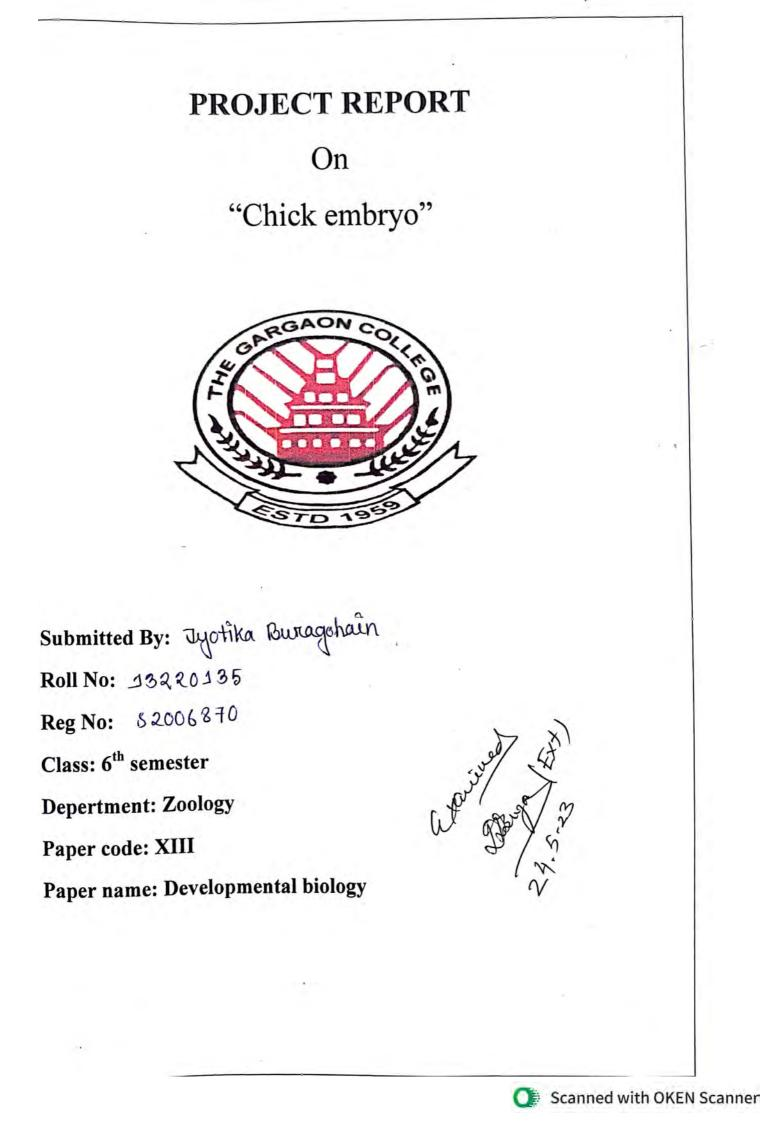
Teachers-in-charge

Ms Pimily Langthasa

Dr. Rina Handique (HOD) Department of Zoology

GARGAON COLLEGF





This is to certify that  $J_y$  at ha Bungchainbearing a Roll no: 13220135 and Reg. No: 52006870 had sincerely completed his project report on "Developmental Stages Of Chick Embryo". It is further certified that the candidate has complied all the formalities as per the requirements of Dibrugarh University. The project report has been completed under the guidance of teachers which is undertaken as a part of their partial fulfilment of practical syllabus by Dibrugarh University- (Paper: CCXII- Developmental Biology)

Teachers-in-charge

**Ms** Pimily Langthasa

**Dr. Rina Handique** (HOD) Department of Zoology

GARGAON COLLEGE




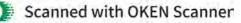
# PROJECT REPORT ON "Developmental Stages Of Chick Embryo"





Submitted By: Jyotishmoti Phukon Roll No: 13220136 Reg No: S2006871 Class: 6th semester Depertment: Zoology Paper code: C-13 Paper name: Developmental Biology





This is to certify that JyoTISHMOTT ANKON bearing a Roll no: 13220136 and Reg. No: SQ006871 had sincerely completed his project report on "Developmental Stages Of Chick Embryo". It is further certified that the candidate has complied all the formalities as per the requirements of Dibrugarh University. The project report has been completed under the guidance of teachers which is undertaken as a part of their partial fulfilment of practical syllabus by Dibrugarh University- (Paper: CCXII- Developmental Biology)

Teachers-in-charge

Ms Pimily Langthasa

**Dr. Rina Handique** (HOD) Department of Zoology

GARGAON COLLEGF

Scanned with OKEN Scanner

## **PROJECT REPORT**

On

"Chick embryo"



Submitted By: Liza Mohan. Roll No: 13220140 Reg No: 32006 884. Class: 6<sup>th</sup> semester Depertment: Zoology Paper code: XIII Paper name: Developmental biology






This is to certify that Liza Hohan bearing a Roll no : <u>19220140</u> and Reg. No : <u>92006884</u> had sincerely completed his project report on "Developmental Stages Of Chick Embryo". It is further certified that the candidate has complied all the formalities as per the requirements of Dibrugarh University. The project report has been completed under the guidance of teachers which is undertaken as a part of their partial fulfilment of practical syllabus by Dibrugarh University- (Paper: CCXII- Developmental Biology)

Teachers-in-charge

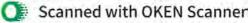
Ms Pimily Langthasa

Dr. Rina Handique (HOD) Department of Zoology Separtment of Zoology GABGAON COLLEGS Simuluguri,

# PROJECT REPORT ON 'Developmental stages of chick embryo'



Submitted By: LUNA DEORI Roll No: 13220142 Reg No: S2037126 Class: 6th semester Department: Zoology Paper code: C 13 Paper name: "Developmental Biology"

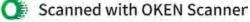


This is to certify that Luna Deore bearing a Roll no: 13220142 and Reg. No: 32037126 had sincerely completed his project report on "Developmental Stages Of Chick Embryo". It is further certified that the candidate has complied all the formalities as per the requirements of Dibrugarh University. The project report has been completed under the guidance of teachers which is undertaken as a part of their partial fulfilment of practical syllabus by Dibrugarh University- (Paper: CCXII- Developmental Biology)

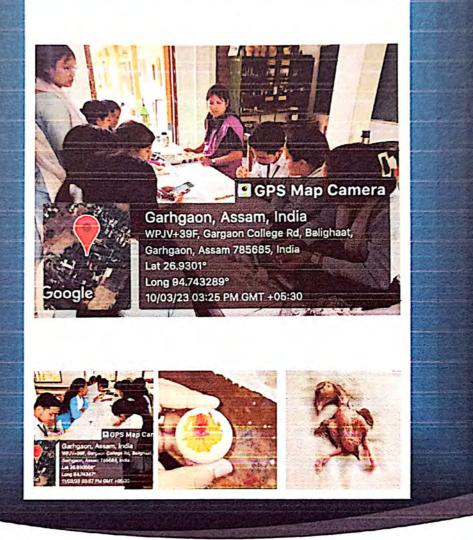
Teachers-in-charge

Ms Pimily Langthasa

Dr. Rina Handique (HOD) Department of Zoology Jepertment of Zoology GARGAON COLLEGF Sumelugurl.



# PROJECT REPORT ON "Developmental Stages Of Chick Embryo"



Submitted By: MEETALI BURAGOHAIN Roll No: 13220143 Reg No: S2006892 Class: 6th semester Depertment: Zoology Paper code: C-13 Paper name: Developmental Biology



This is to certify that Meetali Buragohanbearing a Roll no :13220143 and Reg. No : \$2006892. had sincerely completed his project report on "Developmental Stages Of Chick Embryo". It is further certified that the candidate has complied all the formalities as per the requirements of Dibrugarh University. The project report has been completed under the guidance of teachers which is undertaken as a part of their partial fulfilment of practical syllabus by Dibrugarh University- (Paper: CCXII- Developmental Biology)

Teachers-in-charge

1023

Ms Pimily Langthasa

Dr. Rina Handique (HOD) Department of Zoology

-perimant of 2001091 BABGAON COLLEGE Simelugud.



## **PROJECT REPORT**

On

"Chick embryo"



Submitted By: Miss Musichana Asiandhara.

Roll No: 13220145

Reg No: 52006894

Class: 6<sup>th</sup> semester

**Depertment: Zoology** 

Paper code: XIII

Paper name: Developmental biology





This is to certify that Munch and Anordwa bearing a Roll no: 13220145 and Reg. No: 52006894 had sincerely completed his project report on "Developmental Stages Of Chick Embryo". It is further certified that the candidate has complied all the formalities as per the requirements of Dibrugarh University. The project report has been completed under the guidance of teachers which is undertaken as a part of their partial fulfilment of practical syllabus by Dibrugarh University- (Paper: CCXII- Developmental Biology)

Teachers-in-charge

Ms Pimily Langthasa


Dr. Rina Handique (HOD) Department of Zoology

GARGAON COLLEGE

Scanned with OKEN Scanner


1

# PROJECT REPORT ON "Developmental Stages Of Chick Embryo"





Submitted By: Miss Riya Devi Roll No: 13220146 Reg No: S2006895 Class: 6th semester Depertment: Zoology Paper code: C-13 Paper name: Developmental Biology





This is to certify that Miss Riva Devi bearing a Roll no :13220146and Reg. No : \$2006895 had sincerely completed his project report on "Developmental Stages Of Chick Embryo". It is further certified that the candidate has complied all the formalities as per the requirements of Dibrugarh University. The project report has been completed under the guidance of teachers which is undertaken as a part of their partial fulfilment of practical syllabus by Dibrugarh University- (Paper: CCXII- Developmental Biology)

Teachers-in-charge


Ms Pimily Langthasa

**Dr. Rina Handique** (HOD) Department of Zoology

GARGAON COLLEGE




# PROJECT REPORT ON "Developmental Stages Of Chick Embryo"





Submitted By: Najnin Ahmed Roll No: 13220147 Reg No: S2006907 Class: 6th semester **Depertment:** Zoology Paper code: C-13 Paper name: Developmental Biology





This is to certify that Najnin Ahmed bearing a Roll no: 13220147 and Reg. No: \$2006907 had sincerely completed his project report on "Developmental Stages Of Chick Embryo". It is further certified that the candidate has complied all the formalities as per the requirements of Dibrugarh University. The project report has been completed under the guidance of teachers which is undertaken as a part of their partial fulfilment of practical syllabus by Dibrugarh University- (Paper: CCXII- Developmental Biology)

Teachers-in-charge

**Ms** Pimily Langthasa

**Dr. Rina Handique** (HOD) Department of Zoology

GARGAON COLLEGE

Scanned with OKEN Scanner

1.

## PROJECT REPORT ON 'Developmental stages of chick embryo'





Submitted By: NAMITA GOGOI Roll No: 13220148 Reg No: S2006908 Class: 6th semester Department: Zoology Paper code: C 13 Paper name: "Developmental Biology"





bearing a Roll no : 13220148 and This is to certify that Namita Gogai Reg. No : S2006908 had sincerely completed his project report on "Developmental Stages Of Chick Embryo". It is further certified that the candidate has complied all the formalities as per the requirements of Dibrugarh University. The project report has been completed under the guidance of teachers which is undertaken as a part of their partial fulfilment of practical syllabus by Dibrugarh University- (Paper: CCXII- Developmental Biology)

Teachers-in-charge

Ms Pimily Langthasa

Dr. Rina Handique (HOD) Department of Zoology

Department of Zoologi GABGAON COLLEGE Shaeluguri.





# **Project report on**

### Developmental stages of chick embryo



Name : Payal Ghosh Roll no : 13220154 Reg no : S2006926 Paper : CCXIII Paper name : Developmental Biology



#### <u>CERTIFICATE</u>

This is to certify that Payal Ghesh bearing a Roll no: 13220154 and Reg. No: 62006926 had sincerely completed his project report on "Developmental Stages Of Chick Embryo". It is further certified that the candidate has complied all the formalities as per the requirements of Dibrugarh University. The project report has been completed under the guidance of teachers which is undertaken as a part of their partial fulfilment of practical syllabus by Dibrugarh University- (Paper: CCXII- Developmental Biology)

Teachers-in-charge

Ms Pimily Langthasa

**Dr. Rina Handique** (HOD) Department of Zoology

GABGAON COLLEGE



### **PROJECT REPORT**

On

"Chick embryo"



Submitted By: PRAGYASHREE GOGOI

Roll No: 13220155


Reg No: S2006930

Class: 6<sup>th</sup> semester

**Depertment: Zoology** 

Paper code: XIII

Paper name: Developmental biology





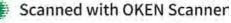
This is to certify that *Phogyashka Gogoi* bearing a Roll no: 13220155 and Reg. No: 5200 6930 had sincerely completed his project report on "Developmental Stages Of Chick Embryo". It is further certified that the candidate has complied all the formalities as per the requirements of Dibrugarh University. The project report has been completed under the guidance of teachers which is undertaken as a part of their partial fulfilment of practical syllabus by Dibrugarh University- (Paper: CCXII- Developmental Biology)

Teachers-in-charge


Ms Pimily Langthasa

**Dr. Rina Handique** (HOD) Department of Zoology

GABGAON COLLEGS



### **PROJECT REPORT ON** "Developmental Stages Of Chick Embryo"



Submitted By: Priyakhi Dutta Roll No: 13220156 Reg No: S2006934 **Class:** 6th semester **Depertment:** Zoology Paper code: C-13 Paper name: Developmental Biology



in wed

This is to certify that Pruyakhi Dutta bearing a Roll no : 13220156 and Reg. No : \$2006934 had sincerely completed his project report on "Developmental Stages Of Chick Embryo". It is further certified that the candidate has complied all the formalities as per the requirements of Dibrugarh University. The project report has been completed under the guidance of teachers which is undertaken as a part of their partial fulfilment of practical syllabus by Dibrugarh University- (Paper: CCXII- Developmental Biology)

Teachers-in-charge

Ms Pimily Langthasa

Dr. Rina Handique (HOD) Department of Zoology

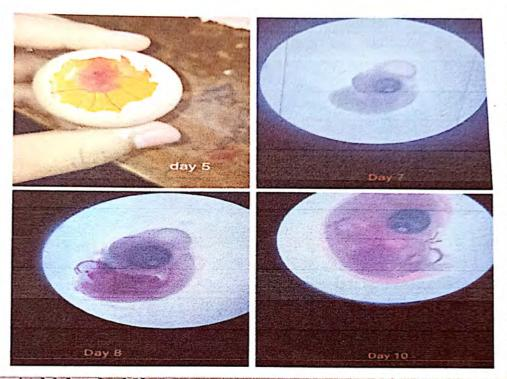
> Department of Zoolog GARGAON COLLEGE Simalugud.



### **PROJECT REPORT**

#### On

### **Chick Embryo Development**



Submitted By:

Name : Rongpi Konwar

Roll No:13220161

**Reg No:**S2006948

Paper code: DSE-7 Paper name: Developmental Biology Utourved

Semester: 6<sup>th</sup> Semester

Submitted to:

Department of Zoology



This is to certify that **Rongpi Konwar**, bearing a **Roll no: 13220161** and **Reg. No : S2006948** had sincerely completed hER project report on "Chick **Embryo Development**". It is further certified that the candidatehas complied all the formalities as per the requirements of Dibrugarh University. The project report has been completed under the guidance of teachers which is undertaken as a part of their partial fulfilment of practical syllabus by Dibrugarh University.(Paper: CCXII- Developmental Biology)

Teachers-in-charge


Ms Pimily Langthasa

Dr. Rina Handique (HOD) Department of Zoology


SARGAON COLLEGE



## PROJECT REPORT ON "Developmental Stages Of Chick Embryo"



Submitted By: Sumaya Hussain Roll No: 13220169 Reg No: S2006971 Class: 6th semester Depertment: Zoology Paper code: C-13 Paper name: Developmental Biology





This is to certify that Sumain bearing a Roll no: 13220169 and Reg. No: S2006971 had sincerely completed his project report on "Developmental Stages Of Chick Embryo". It is further certified that the candidate has complied all the formalities as per the requirements of Dibrugarh University. The project report has been completed under the guidance of teachers which is undertaken as a part of their partial fulfilment of practical syllabus by Dibrugarh University- (Paper: CCXII- Developmental Biology)


Teachers-in-charge

Ms Pimily Langthasa

Dr. Rina Handique (HOD) Department of Zoology Department of Zoology GABGAON COLLEGS Simplugut,



## PROJECT REPORT ON 'Developmental stages of chick embryo'



Submitted By: TABASSUM AHMED Roll No: 13220172 Reg No: S2006978 Class: 6th semester Depertment: Zoology Paper code: C 13 Paper name: "Developmental Biology



This is to certify that Tobabsum Ahmed bearing a Roll no : 132,2017zand had sincerely completed his project report on Reg. No : \$2006978 "Developmental Stages Of Chick Embryo". It is further certified that the candidate has complied all the formalities as per the requirements of Dibrugarh University. The project report has been completed under the guidance of teachers which is undertaken as a part of their partial fulfilment of practical syllabus by Dibrugarh University- (Paper: CCXII- Developmental Biology)

Teachers-in-charge

Ms Pimily Langthasa


12.4

Dr. Rina Handique (HOD) Department of Zoology

Jeperimant of Zoology GABGAON COLLEGS Simelugud.



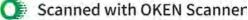
### **PROJECT REPORT ON** 'Developmental stages of chick embryo'





Submitted By: USHARANI DOLEY Roll No: 13220176 Reg No: S2006986 Class: 6th semester Depertment: Zoology Paper code: C 13 Paper name: "Developmental Biology





This is to certify that Ushoxan Doley bearing a Roll no: 43 2.2017b. and Reg. No: S2006986 had sincerely completed his project report on "Developmental Stages Of Chick Embryo". It is further certified that the candidate has complied all the formalities as per the requirements of Dibrugarh University. The project report has been completed under the guidance of teachers which is undertaken as a part of their partial fulfilment of practical syllabus by Dibrugarh University- (Paper: CCXII- Developmental Biology)

Teachers-in-charge

Ms Pimily Langthasa

Dr. Rina Handique (HOD) Department of Zoology Jepartment of Zoology GARGAON COLLEGE GARGAON COLLEGE

